

## PMEX UPDATE (Morning)








(4) The	GOLD			SELL	
106 969.9	GOLD		Entry	Stoploss	Take Profit
	\$1,703	▼ -0.6%	1,711.00	1,717.46	1,690.00

















<b>GBP-USD</b>		SELL		
GBP-03D		Stoploss	Take Profit	
\$1.1458 <b>▼</b> -0.5%	1.1510	1.1536	1.1400	

### **Major Headlines**

Oil Extends Losses as Demand Fears Outweigh OPEC+ Cut Oil prices fell further on Wednesday, erasing all of the week's U.S. stock futures were little changed during Tuesday's on the way to 0.9800 gains as concerns over sluggish crude demand outweighed while U.S. West Texas Intermediate crude oil futures see more...

# Surge

### Dow Futures Remain Flat As Indices Extend Losses

evening deals, as investors continued to retreat while United what was seen as a nominal supply cut by the OPEC+. States 10-Year bond yields rose to 4-month highs. By 7:20pm London-traded Brent oil futures fell 0.5% to \$92.39 a barrel, ET (11:20pm GMT) Dow Jones Futures and S&P 500 Futures remained little changed, while Nasdaq 100 Futures see more...

### Gold Close to Breaking Below \$1,700 as Fed Rate Hike Bets US 10-year treasuries yield rises to 3.363%, highest since June GBP/USD offers dull welcome to UK PM Truss near 1.1500, 16

after signs of strength in the U.S. economy led to increased as 3.522% and the 10s to 3.363% around trend highs on expectations that the Federal Reserve will keep raising expectations of an aggressive Federal Reserve. US data was fears surrounding the UK economy. In doing so, the Cable pair

# EUR/USD Price Analysis: Two-month-old support tests bears

EUR/USD remains on the back foot as bears approach a twomonth-long support line, near 0.9890 by the press time of Wednesday's Asian session. In doing so, the major currency pair remains near the 19-year low marked the previous see more...

# focus on BOE, Fed policymakers

Spot gold prices briefly broke below \$1,700 on Wednesday The yield on US Treasurys have taken off with the 2s as high GBP/USD retreats from the weekly top towards 1.1500 during Wednesday's Asian session amid the firmer US dollar and interest rates at a fast pace. Spot gold fell as much as see more... solid on Tuesday with the August ISM services index in see more... fails to cheer the chatters surrounding the multi-billion see more...

Abbasi and Company (Private) Limited

## **FOREX MARKET'S STATISTICS**

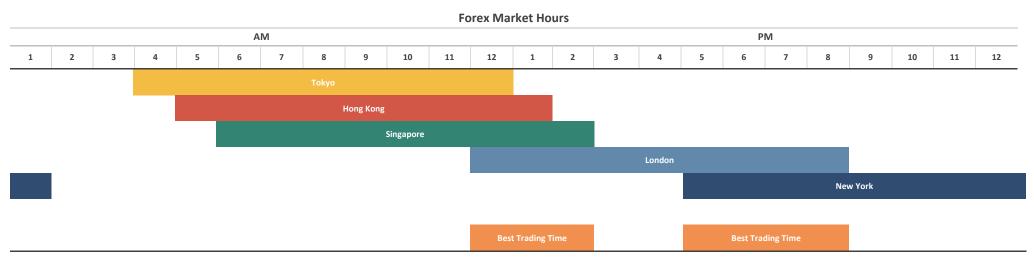


						_	
Event	Dates	Time	Currency	Importance	Actual	Forecast	Previous
Retail Sales (MoM)	7-Sep-22	6:30 AM	AUD	High Volatility	1.3%	1.3%	0.2%
Composite PMI (Aug)	7-Sep-22	1:30 PM	GBP	High Volatility	49.6	50.9	50.9
Services PMI (Aug)	7-Sep-22	1:30 PM	GBP	High Volatility	50.9	52.5	52.5
RBA Interest Rate Decision (Sep)	8-Sep-22	9:30 AM	AUD	High Volatility	2.35%	2.35%	1.85%
, .,	•				2.33%	2.55%	1.83%
RBA Rate Statement	8-Sep-22	9:30 AM	AUD	High Volatility			
Construction PMI (Aug)	8-Sep-22	1:30 PM	GBP	High Volatility	49.2	48	48.9
ISM Non-Manufacturing PMI (Aug)	8-Sep-22	7:00 PM	USD	High Volatility	56.9	55.1	56.7
GDP (QoQ) (Q2)	9-Sep-22	6:30 AM	AUD	High Volatility	0.9%	1.0%	0.8%
German GDP (QoQ) (Q3)	9-Sep-22	11:00 AM	EUR	High Volatility		0.1%	0.1%
BoE Gov Bailey Speaks	9-Sep-22	2:00 PM	GBP	High Volatility			
BoC Interest Rate Decision	9-Sep-22	7:00 PM	CAD	High Volatility		3.25%	2.50%
Ivey PMI (Aug)	9-Sep-22	7:00 PM	CAD	High Volatility		48.3	49.6
BoE MPC Treasury Committee Hearings	9-Sep-22	7:15 PM	GBP	High Volatility			
EIA Short-Term Energy Outlook	9-Sep-22	9:00 PM	USD	High Volatility			
GDP (QoQ) (Q2)	10-Sep-22	4:50 AM	JPY	High Volatility		0.7%	0.5%
Deposit Facility Rate (Sep)	10-Sep-22	5:15 PM	EUR	High Volatility		0.50%	0.00%
ECB Marginal Lending Facility	10-Sep-22	5:15 PM	EUR	High Volatility			0.75%
ECB Monetary Policy Statement	10-Sep-22	5:15 PM	EUR	High Volatility			
ECB Interest Rate Decision (Sep)	10-Sep-22	5:15 PM	EUR	High Volatility		1.00%	0.50%
Initial Jobless Claims	10-Sep-22	5:30 PM	USD	High Volatility		240K	232K
ECB Press Conference	10-Sep-22	5:45 PM	EUR	High Volatility			
Fed Chair Powell Speaks	10-Sep-22	6:10 PM	USD	High Volatility			
Crude Oil Inventories	10-Sep-22	8:00 PM	USD	High Volatility			-3.326M
Employment Change (Aug)	11-Sep-22	5:30 PM	CAD	High Volatility		15.0K	-30.6K

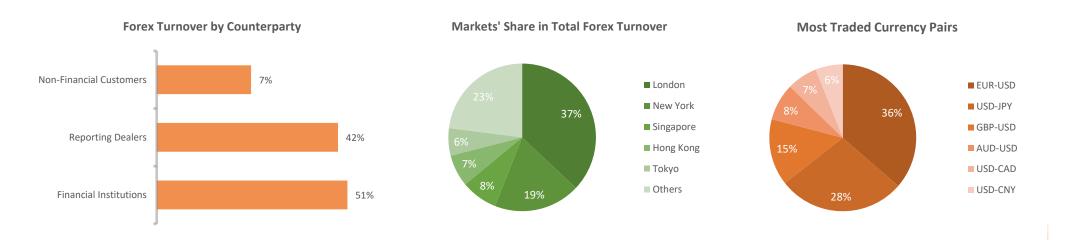
Source: Investing.com

Abbasi and Company (Private) Limited

## **DISCLAIMER**



Note: This chart shows the normal forex trading times of all the major forex trading centers across the globe in Pakistan Standard Time.



Sources: ACPL Research, Forexmarkethours, Dailyfx, Ig

Abbasiand Company (Private) Limited

## **DISCLAIMER**

This report has been prepared by Abbasi and Company (Private) Limited and is provided for information purposes only. Abbasi and Company (Private) Limited (ACPL) is engaged in brokerage business of commodities futures in Pakistan and to provide the trading/ execution facility on Pakistan Mercantile Exchange (PMEX). There is risk of loss in trading in derivatives (futures). The author, directors and other employees of Abbasi and Company (Private) Limited and its affiliates cannot be held responsible for any loss in trading. Futures; futures on margin carries a high level of risk and may not be suitable for all investors. The high degree of leverage can work against the investor/ traders. Before deciding to invest in Commodity derivatives, you should carefully consider your investment objectives, level of experience, and risk appetite. The possibility exists that you could sustain a loss of some or all of your initial investment and therefore you should not invest money that you cannot afford to lose. You should be aware of all the risks associated with futures trading in commodities and other financial products. We take no responsibility for any loss made in investment on any instruments through us. In any event Abbasi and Company (Private) Limited, its affiliates, agents will not be liable to anyone for any loss made or action taken for investment/ trading. Abbasi and Company (Private) Limited, its affiliates, directors and employees cannot be held responsible for any loss in trading due to any problem in connectivity; failure of system; technical problem in the software or any other reason whatever.

All the reports/ recommendations/ trading calls/ opinions are advisory in nature and contains the opinions of the author, which are not to be construed as investment advices. The author, directors and other employees of Abbasi and Company (Private) Limited and its affiliates cannot be held responsible for the accuracy of the information presented herein or for the results of the positions taken based on the opinion

Derivatives trading involve substantial risk. The valuation of the underlying may fluctuate, and as a result, clients may lose their entire original investment. In no event should the content of this research report be construed as an express or an implied promise, guarantee or implication by, or from, Abbasi and Company (Private) Limited that you will profit or that losses can, or will be, limited in any manner whatsoever. Past results are no indication of future performance. The information provided in this report is intended solely for informative purposes and is obtained from sources believed to be reliable. Information is in no way guaranteed. No guarantee of any kind is implied or possible where projections of future conditions are attempted. Investments in securities market are subject to market risks, read all the related documents carefully before investing.

All rights reserved by Abbasi and Company (Private) Limited. This report or any portion hereof may not be reproduced, distributed, or published by any person for any purpose whatsoever. Nor can it be sent to a third party without prior consent of Abbasi and Company (Private) Limited. Action could be taken for unauthorized reproduction, distribution, or publication.

The research analyst, primarily involved in the preparation of this report, certifies that (1) the views expressed in this report accurately reflect his/her personal views about the subject commodity/index /currency pair and (2) no part of his/her compensation was, is or will be directly or indirectly related to the specific recommendations or views expressed in this report.

### DISCLOSURE

Following exchange rates are used to convert investment and profit values:

USD/PKR: 220.5JPY/PKR: 1.56

To arrive at our Target Price, Abbasi & Company (Private) Limited uses following methods:

- Technical Analysis
- Fundamental Analysis

Furthermore, profit and returns are inclusive of all expenses including PMEX Fee, ACPL Fee & Sales Tax

### RESEARCH DISSEMINATION POLICY

Abbasi & Company (Private) Limited endeavors to make all reasonable efforts to disseminate research to all eligible clients in a timely manner through either physical or electronic distribution such as email, fax mail etc. Nevertheless, all clients may not receive the material at the same time.

#### PREPARED BY

Muhammad Salman Phone: (+92) 42 38302028

EXI: 110

Email: salman@abbasiandcompany.com

### RESEARCH DEPARTMENT

6 - Shadman, Lahore Phone: (+92) 42 38302028; Ext: 116, 117 Email: research@abbasiandcompany.com web: www.abbasiandcompany.com

### HEAD OFFICE

6 - Shadman, Lahore Phone: (+92) 42 38302028

Email: support@abbasiandcompany.com web: www.abbasiandcompany.com